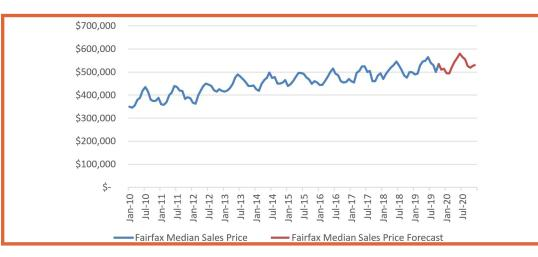
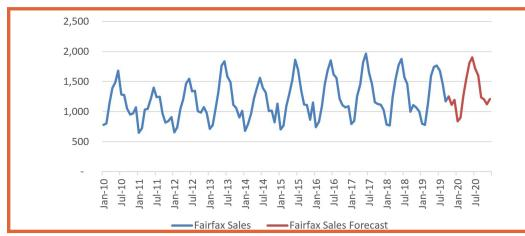
Fairfax County 2020



KEY MARKET STATISTICS





5,000 4,000 3,000 2,000 1,000 Jul-10 Jul-13 Jul-14 Jul-15 Jul-16 Jul-18 lan-19 Jul-19 Jan-10 Jul-11 Jan-12 Jul-12 lan-13 lan-14 Jan-15 Jan-16 Jan-17 Jul-17 Jan-18 lan-20 Jul-20 lan-11

Fairfax Inventory

PRICES

Housing Prices: +3.3% Year End

Peak Month Median: June @ \$579,131

Year over Year %: Change at Peak: +2.5%

SALES

Unit Sales (Dec. 2020): +1.1%

Peak Month: June @ 1,901 Units

Year over Year %: Change at Peak: +7.7%

INVENTORY

Units on Market, Year End: -25.6%

Peak Month: June @ 2,800

Year over Year %: Change at Peak: +20.0%

The NVAR/GMU Market Forecast is a concensus forecast developed by the Center for Regional Analysis at George Mason University in collaboration with the Northern Virginia Association of Realtors[®]. NVAR assembled a key panel of experts from differing sectors of the real estate industry to review preliminary forecasts and offer their insights into current and near-future market conditions.

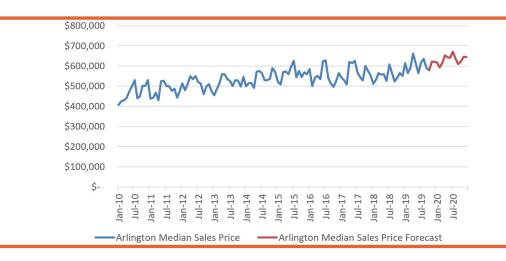
Fairfax Inventory Forecast

For questions about the forecast contact: webmaster@nvar.com

Arlington County 2020



KEY MARKET STATISTICS





PRICES

Housing Prices: +3.9% Year End

Peak Month Median: July @ \$670,791

Year over Year %: Change at Peak: +8.9%

SALES

Unit Sales (Dec. 2020): +0.3%

Peak Month: June @ 303 Units

Year over Year %: Change at Peak: +13.4%



INVENTORY

Units on Market, Year End: -11.1%

Peak Month: May @ 289

Year over Year %: Change at Peak: +8.0%

The NVAR/GMU Market Forecast is a concensus forecast developed by the Center for Regional Analysis at George Mason University in collaboration with the Northern Virginia Association of Realtors[®]. NVAR assembled a key panel of experts from differing sectors of the real estate industry to review preliminary forecasts and offer their insights into current and near-future market conditions.

For questions about the forecast contact: webmaster@nvar.com

Alexandria County 2020



KEY MARKET STATISTICS





PRICES

Housing Prices: +5.6% Year End

Peak Month Median: Oct @ \$608,325

Year over Year %: Change at Peak: +1.0%

SALES

Unit Sales (Dec. 2020): +3.5%

Peak Month: May @ 290 Units

Year over Year %: Change at Peak: +4.7%



INVENTORY

Units on Market, Year End: -26.3%

Peak Month: May @ 182

Year over Year %: Change at Peak: -10.0%

The NVAR/GMU Market Forecast is a concensus forecast developed by the Center for Regional Analysis at George Mason University in collaboration with the Northern Virginia Association of Realtors[®]. NVAR assembled a key panel of experts from differing sectors of the real estate industry to review preliminary forecasts and offer their insights into current and near-future market conditions.

For questions about the forecast contact: webmaster@nvar.com